

D&TSeries

DL & TL Series

Bi-directional, High Cycle, Zero Leak Ball Valves

Uni-directional, High Cycle, Zero Leak Ball Valves

Hoke's DL/TL ball valves are uni-directional, high cycle valves that exceed 100,000 cycles with zero seat leakage.** In applications where bi-directional flow is required, Hoke D and T series valves exceed 50,000 cycles. Hoke ball valves can be ordered in brass, 316 stainless steel or Monel® materials with a manual handle as standard.

For remote actuation, factory-assembled Hoke Space Saver™ Actuators are available. D, DL, T and TL series valves can be ordered with welded end fittings to prevent accidental disassembly or with gasketed end fittings, if valve rebuild becomes necessary.



Technical Data

i cerifficar Data					
BODY MATERIAL*	316 stainless steel, brass, Monel®				
CYCLE LIFE	D, T = 50,000; DL, TL = 100,000				
MAXIMUM OPERATING PRESSURE	• 316 stainless steel and Monel®				
	D & DL: 6000 psig @ 70° C (414 bar @ 21° C)				
	T & TL: 3000 psig @ 70° C (207 bar @ 21° C)				
	• Brass				
	D, DL, T, & TL: 3000 psig @ 70° C (207 bar @ 21° C)				
PROOF PRESSURE SAFETY FACTOR	2:1				
BURST PRESSURE SAFETY FACTOR	4:1				
TEMPERATURE RANGE	-40° F to +350° F (-40° C to +177° C)**				
ORIFICE SIZES	0.093" to 0.250" (2.36mm to 6.35mm)				
Cv FACTORS	0.023 to 1.44				

^{*} Consult factory for other materials

Features & Benefits

Delta stem seal (D & DL)

- · Improved cycle life
- · No packing adjustment required
- Rated to 6000 psig (414 bar)
- · Low operating torque for ease of operation

Spring-loaded Teflon® seal (T & TL)

• Compensates for wear and thermal cycling with zero leakage, providing excellent durability and reliability.

Choice of end-fittings for versatility

- 70 Series welded
- 71 Series gasketed

Live-loaded seats (DL & TL)

- Compensates for wear and thermal cycling with zero leakage, providing excellent durability and reliability.
- Ensures leak-tight performance over entire pressure range simplifying ball valve specification and installation, saving time and expense.

Static – grounded stem

Prevents static discharge for added safety

Ouarter-turn handle

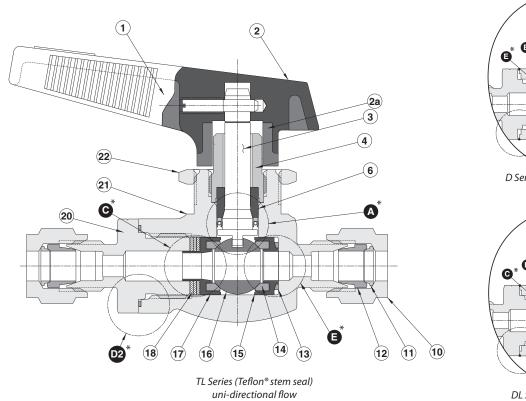
- Quick on/off simplifies operation and saves time.
- Directional handle provides guick visual indication of orifice, improves operator efficiency and safety.
- Special High Tolerance NPT Thread

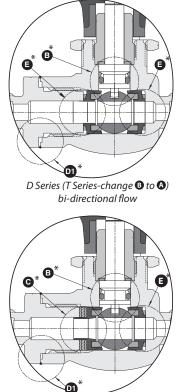
HOKE Incorporated 405 Centura Court • PO Box 4866 (29305) • Spartanburg, SC 29303 Phone (864) 574-7966 Fax (864) 587-5608 www.hoke.com • sales@hoke.com



^{**} Depending on seat, seal, and washer material selected. See page 11 for ordering details

Materials of Construction





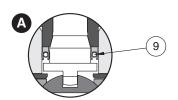
DL Series (Delta stem seal) uni-directional flow

^{*} Refer to page 7 for details

			D. DI WALVES			T TI WALVEC			
	D, DL VALVES				T, TL VALVES				
	DESCRIPTION	316 STAINLESS STEEL	BASIC VALVE MATERIAL MONEL®	BRASS	316 STAINLESS STEEL	BASIC VALVE MATERIAL MONEL®	BRASS		
1	Handle pin	3 10 31AINLL33 31LLL	316 stainless steel	DIAJJ	3 TO STAINLESS STEEL	316 stainless steel	DIAJJ		
2	Handle		Nylon			Nylon			
2 2a	Handle insert		316L stainless steel			316L stainless stee	I		
3	Stem	316 SS	Monel® R-405	316 SS	316 SS	Monel® R-405	316 SS		
4	Stem retainer	316 SS	Monel® R-405	Brass	316 SS	Monel® R-405	Brass		
5	Thrust washer (D & DL)		PEEK™			_			
6	Stem guide (T & TL)		_		1	5% Graphite-filled Tet	flon®		
7	Delta backup ring (D & DL)		Teflon®		_				
8	O-ring (D & DL)		FKM (Viton®)		_				
9	Energized Teflon® seal (T & TL)	_			Graphite-filled Teflon® / Elgiloy®				
10	Gyrolok® Nut (both ends)	316 SS	Monel® R-405	Brass	316 SS	Monel® R-405	Brass		
11	Rear ferrule	316 SS	Monel® R-405	Brass	316 SS	Monel® R-405	Brass		
2	Front ferrule	316 SS	Monel® R-405	Brass	316 SS	Monel® R-405	Brass		
13	Washer		Teflon®		Teflon®				
4	Seat		PCTFE		15% Graphite-filled Teflon®				
5	Downstream seat retainer	316 SS	Monel® R-405	Brass	316 SS	Monel® R-405	Brass		
6	Ball	316 SS	Monel® R-405	316 SS	316 SS	Monel® R-405	316 SS		
17	Upstream seat retainer	316 SS	Monel® R-405	Brass	316 SS	Monel® R-405	Brass		
18	Spring washers (3)	316 SS	Inconel®	316 SS	316 SS	Inconel®	316 SS		
19	Gasket (71 Series)		Teflon®			Teflon®			
20	End fitting	316 SS	Monel® R-405	Brass	316 SS	Monel® R-405	Brass		
21	Body	316 SS	Monel® 400	Brass	316 SS	Monel® 400	Brass		
22	Mounting nut	316 SS	Monel® R-405	Brass	316 SS	Monel® R-405	Brass		

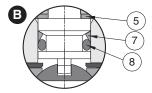
Distinctions

T & TL Series valves come with...



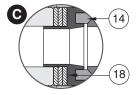
Energized Teflon® Seal

D & DL Series valves come with...



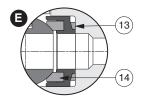
Delta Stem Seal

TL & DL Series valves come with...



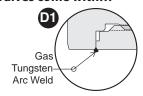
Spring-loaded Seats-Inlet TL & DL have "E" Outlet (uni-directional flow)

D & T Series valves come with...



PCTFE Seats-Inlet and Outlet (bi-directional flow)

70 Series valves come with...

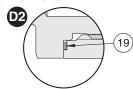


Welded End Fittings (prevents accidental disassembly)

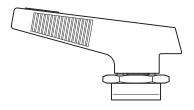


(prevents accidental cycling of valve)

71 Series valves come with...

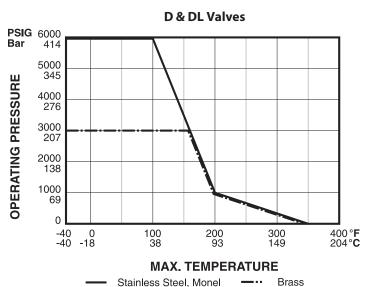


Gasketed End Fittings (allows for rebuilding)



Nylon Lever Handle (maximum visual indication of valve position)

Pressure vs. Temperature Charts



T & TL Valves **PSIG** 6000 BAR 414 5000 345 **OPERATING PRESSURE** 4000 276 3000 207 2000 138 1000 100 38 400 °**F** 204 °**C** -40 0 -40 -18 200 93 300 149

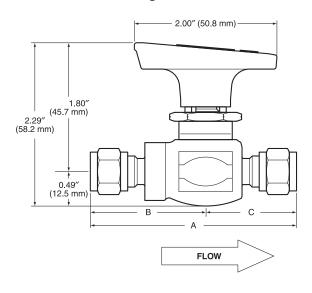
MAX. TEMPERATURE

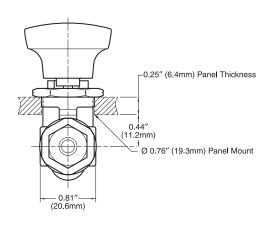
— All Materials

Dimensions

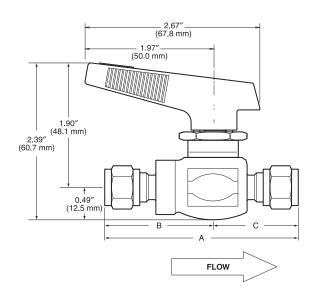
PART							
NUMBER	END CONNECTIONS		ORIFICE	Cv	A	В	C
G2	%″ Gyrolok® × %″ Gyrolok®	inch	0.093	0.23	2.96	1.72	1.24
	78 Gyldiok × 78 Gyldiok	mm	2.36		75.2	43.7	31.5
G4	¼″ Gyrolok® × ¼″ Gyrolok®	inch	0.187	0.8	3.11	1.82	1.29
04	74 Gyrolok × 74 Gyrolok	mm	4.75		79.0	46.2	32.8
G6	¾″ Gyrolok® × ¾″ Gyrolok®	inch	0.250	1.44	3.08	1.78	1.30
do	78 Gyrolok × 78 Gyrolok	mm	6.35		78.2	45.2	33.0
H4	¼″ male NPT × ¼″ Gyrolok®	inch	0.187	0.8	2.84	1.56	1.28
114	74 IIIale NF I × 74 Gylolok	mm	4.75		72.1	39.6	32.5
F4	¼″ female NPT × ¼″ female NPT	inch	0.250	1.44	2.40	1.46	0.94
Г4	74 Terriale NPT x 74 Terriale NPT	mm	6.35		61.0	37.1	23.9
L4	¼″ male NPT × ¼″ female NPT	inch	0.250	1.44	2.52	1.58	0.94
L4	74 IIIale NFT X 74 Telliale NFT	mm	6.35		64.0	40.1	23.9
Z6	6mm Gyrolok® × 6mm Gyrolok®	inch	0.156	0.56	3.06	1.78	1.28
20	onlin dyrolok × onlin dyrolok	mm	3.96		77.7	45.2	32.5
Z8	8mm Gyrolok® × 8mm Gyrolok®	inch	0.234	1.14	3.12	1.84	1.28
	offiliti Gyrolok* x 8mm Gyrolok*	mm	5.94		79.3	46.7	32.5
Z10	10mm Gyrolok® × 10mm Gyrolok®	inch	0.250	1.44	3.19	1.89	1.30
	10mm Gyrolok® × 10mm Gyrolok®	mm	6.35		81.0	48.0	33.0

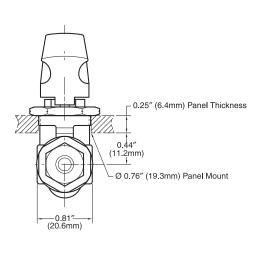
70 Series (Welded End Fittings)





71 Series (Gasketed End Fittings)





HOKE Space Saver™ Pneumatic Actuators

For remote control of HOKE D/DL/T/TL ball valves, order a pneumatic actuator. Pneumatically-actuated ball valves incorporating HOKE's Space Saver™ actuators can be used for both double acting and spring return applications. D/DL/T/TL ball valves may be ordered from the factory pre-assembled with HOKE Space Saver™ actuators. See page 12 for basic ordering information. Electric actuators are also available. Electric actuators are supplied in either 115 VAC or 24 VDC with weatherproof or explosion-proof housings. Refer to HOKE's *Actuator Catalog* (79005) or contact your local factory-authorized distributor for more details.

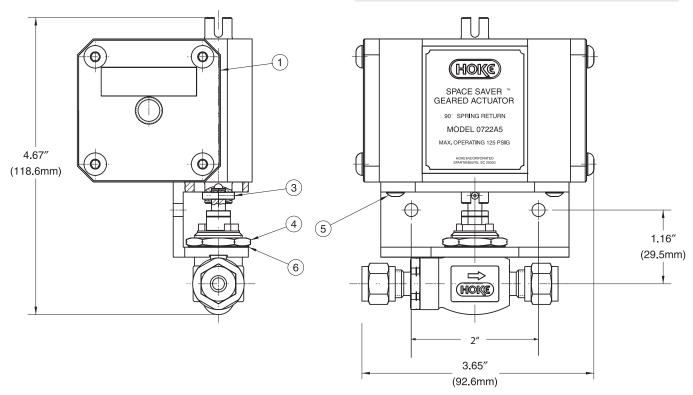
Pneumatic Actuator Specifications

MAXIMUM OPERATING AIR PRESSURE	125 psig (9 bar)
MINIMUM OPERATING AIR PRESSURE	40 psig (3 bar)
TEMPERATURE RANGE*	0° F to +400° F (–18° C to +204° C)

Maximum valve temperature is 350° F, depending on seat, seal, and washer material selected. See page 11 for details.

Materials of Construction

	DESCRIPTION	QUANTITY	MATERIAL
1	Actuator	1	Aluminum
2	Mounting bracket (not shown)	1	Aluminum
3	Groove pin	1	18-8 stainless steel
4	Lock nut	1	316 stainless steel
5	Button head cap screw	4	316 stainless steel
6	Lock washer	1	300 stainless steel



To Order for Field Assembly:

Part No. Description

0700K3 Mounting Kit for 70 & 71 Series

Actuators

0722A5 Spring Return 0° F to $+400^\circ$ F (-18° C to $+204^\circ$ C) standard 0760A5 Double Acting 0° F to $+400^\circ$ F (-18° C to $+204^\circ$ C) standard 0722A4 Spring Return 0° F to $+250^\circ$ F (-18° C to $+121^\circ$ C) optional 0760A4 Double Acting 0° F to $+250^\circ$ F (-18° C to $+121^\circ$ C) optional

Note: Actuator and mounting kit are included when ordering the factory-assembled option. Use the part numbers listed above when ordering actuator or mounting kit separately: "A5" actuators are standard when a factory-assembled valve and actuator are ordered. For "A4" actuators ordered as factory-assembled on Hoke ball valves, please consult the factory.

How to Order: Standard Valves

Use the following list to order standard valves that are readily available from the factory. If your application requires a customized valve, use the "Build to Order" matrix on page 11.

Refer to page 6 for a complete list of Materials of Construction.

END CONNECTIONS ALL PORTS	ACTUATION METHOD	PACKING MATERIAL	MAXIMUM PRESSURE	END FITTING TO BODY CONNECTION	END CONNECTION SIZE	BODY MATERIAL	PART NUMBER*
					1/8"	stainless steel	7115G2YDL(D)
					1/4″	stainless steel	7115G4YDL(D)
					1/4″	Monel®	7115G4MDL(D)
		Teflon® & FKM	6000 psig	Gasketed	3%″	stainless steel	7115G6YDL(D)
Gyrolok®	Lever handle	(Viton®)	(414 bar)	71 Series,	1/2"	stainless steel	7115G8YDL(D)
		(VILOIT)	(414 Dar)	D/DL Series	6mm	stainless steel	7115Z6YDL(D)
					8mm	stainless steel	7115Z8YDL(D)
					10mm	stainless steel	7115Z10YDL(D)
					10mm	Monel®	7115Z10MDL(D)
					1/8″	stainless steel	7122G2YTL(T)
					1/4″	stainless steel	7122G4YTL(T)
					1/4″	Monel	7122G4MTL(T)
	Lever Handle	Teflon®	3000 psig	Gasketed	3/8″	stainless steel	7122G6YTL(T)
Gyrolok®		Graphite Filled	(207 bar)	71 Series,	1/2"	stainless steel	7122G8YTL(T)
		Teflon®	(207 501)	T/TL Series	6mm	stainless steel	7122Z6YTL(T)
					8mm	stainless steel	7122Z8YTL(T)
					10mm	stainless steel	7122Z10YTL(T)
					10mm	Monel	7122Z10MTL(T)
					1/8"	stainless steel	7115G2YDLC(D)
					1/4″	stainless steel	7115G4YDLC(D)
	Normally Closed Spring Return				1/4″	Monel®	7115G4MDLC(D)
		Teflon® & FKM	6000 psig	Gasketed	3%″	stainless steel	7115G6YDLC(D)
Gyrolok®		(Viton®)	(414 bar)	71 Series, D/DL Series	1/2"	stainless steel	7115G8DLC(D)
					6mm	stainless steel	7115Z6YDLC(D)
					8mm	stainless steel	7115Z8YDLC(D)
					10mm	stainless steel	7115Z10YDLC(D)
					10mm	Monel®	7115Z10MDLC(D)
					1/8″	stainless steel	7122G2YTLC(T)
					1/4″	stainless steel	7122G4YTLC(T)
					1/4″	Monel	7122G4MTLC(T)
	Normally Closed Spring Return	Teflon®	3000 psig	Gasketed	3/8″	stainless steel	7122G6YTLC(T)
Gyrolok®		Graphite Filled	(207 bar)	71 Series,	1/2″	stainless steel	7122G8YTLC(T)
		Teflon [®]	(207 bai)	T/TL Series	6mm	stainless steel	7122Z6YTLC(T)
					8mm	stainless steel	7122Z8YTLC(T)
					10mm	stainless steel	7122Z10YTLC(T)
					10mm	Monel	7122Z10MTLC(T)
					1/8″	stainless steel	7015G2YDL(D)
	Oval Handle	Teflon® & FKM (Viton®)	6000 psig	Welded 70 Series, D/DL Series	1/4″	stainless steel	7015G4YDL(D)
					1/4″	Monel	7015G4MDL(D)
					3/8"	stainless steel	7015G6YDL(D)
Gyrolok®			(414 bar)		1/2″	stainless steel	7015G8YDL(D)
					6mm	stainless steel	7015Z6YDL(D)
					8mm	stainless steel	7015Z8YDL(D)
					10mm	stainless steel	7115Z10YDL(D)
					10mm	Monel	7015Z10MDL(D)
Gyrolok®					1/8"	stainless steel	7022G2YTL(T)
					1/4″	stainless steel	7022G4YTL(T)
	Oval handle	Teflon®		Welded 70 Series, T/TL Series	1/4"	Monel®	7022G4MTL(T)
			3000 psig		3/8"	stainless steel	7022G6YTL(T)
			(207 bar)		1/2"	stainless steel	7022G8TL(T)
					6mm	stainless steel	7022Z6YTL(T)
					8mm	stainless steel	7022Z8YTL(T)
					10mm	stainless steel	7022Z10YTL(T)
					10mm	Monel®	7022Z10MTL(T)

^{*} For D (or T) Series bidirectional valves, delete "L" in part number

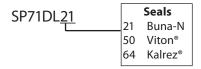
How to Order: Standard Valves

END CONNECTIONS ALL PORTS	ACTUATION METHOD	PACKING MATERIAL	MAXIMUM PRESSURE	END FITTING TO BODY CONNECTION	END CONNECTION SIZE	BODY MATERIAL	PART NUMBER*
					1/8"	stainless steel	7015G2YDLC(D)
					1/4"	stainless steel	7015G4YDLC(D)
					1/4"	Monel	7015G4MDLC(D)
	Name ally Class d	T 0 FI/M	(000	Welded	3/8"	stainless steel	7015G6YDLC(D)
Gyrolok®	Normally Closed	Teflon® & FKM	6000 psig	70 Series,	1/2"	stainless steel	7015G8YDLC(D)
	Spring Return	(Viton®)	(414 bar)	D/DL series	6mm	stainless steel	7015Z6YDLC(D)
					8mm	stainless steel	7015Z8DLC(D)
					10mm	stainless steel	7015Z10YDLC(D)
					10mm	Monel	7015Z10MDLC(D)
					1/8″	stainless steel	7022G2YTLC(T)
					1/4″	stainless steel	7022G4YTLC(T)
					1/4"	Monel®	7022G4MTLC(T)
				Welded	3%″	stainless steel	7022G6YTLC(T)
Gyrolok®	Normally Closed	Teflon®	3000 psig	70 Series,	1/2"	stainless steel	7022G8TLCC(T)
•	Spring Return		(207 bar)	T/TL Series	6mm	stainless steel	7022Z6YTLC(T)
					8mm	stainless steel	7022Z8YTLC(T)
					10mm	stainless steel	7022Z10YTLC(T)
					10mm	Monel®	7022Z10MTLC(T)
	Lever handle	Teflon® & FKM (Viton®)	6000 psig	Gasketed 71 Series,	1/4"	stainless steel	7115F4YDL(D)
	Level Hallule		(414 bar)	D/DL Series	1/4″	Monel®	7115F4MDL(D)
	Lever Handle	Teflon® Graphite Filled Teflon®	3000 psig (207 bar)	Gasketed 71 Series, T/TL Series	1/4"	stainless steel	7122F4YTL(T)
					1/4"	Monel	7122F4MTL(T)
	Normally Closed Spring Return	Teflon® Graphite Filled Teflon®	3000 psig (207 bar)	Gasketed 71 Series, T/TL Series	1/4"	stainless steel	7122F4YTLC(T)
	Normally Closed Spring Return	Teflon® & FKM (Viton®)	6000 psig (414 bar)	Gasketed 71 Series, D/DL Series	1/4"	stainless steel	7115F4YDLC(D)
Female NPT	Oval Handle	Teflon® & FKM (Viton®)	6000 psig (414 bar)	Welded 70 Series, D/DL Series	1/4"	stainless steel	7015F4YDL(D)
	Oval handle	Teflon®	3000 psig (207 bar)	Welded 70 Series, T/TL Series	1/4″	stainless steel	7022F4YTL(T)
	Normally Closed	Teflon® & FKM	6000 psig (414 bar)	Welded 70 Series, D/DL Series	1/4″	stainless steel	7015F4YDLC(D)
	Spring Return	(Viton®)			1/4"	Monel	7015F4MDLC(D)
	Normally Closed Teflon® Spring Return		3000 psig	Welded	1/4"	stainless steel	7022F4YTLC(T)
		(207 bar)	70 Series, T/TL Series	1/4"	Monel	7022F4MTLC(T)	

^{*} For D (or T) Series bidirectional valves, delete "L" in part number

Repair Kits 71 Series – DL

Kit includes delta backup ring, stem, PEEK® seat & washer, O-ring, and instructions



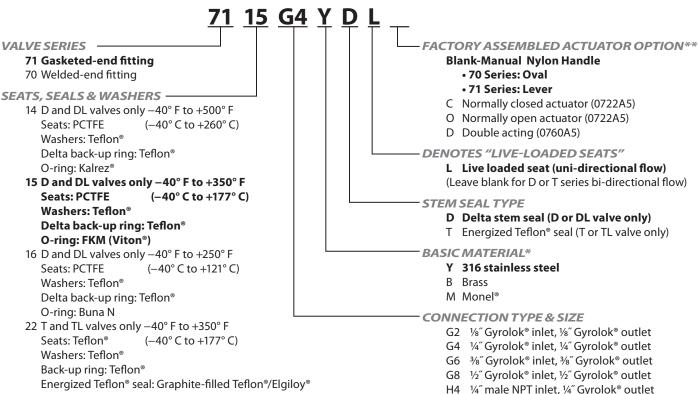
71 Series – TL

Kit includes stem guide, seat, packing material, and instructions.

SP71TL

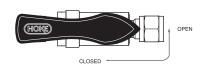
How to Order: Build-to-Order

Use the matrix below to customize your D, DL, T, TL ball valves. Use the chart on page 9 to order standard, readily available valves. Standard items in bold.





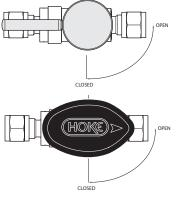




71 Series handle (red nylon)

- 1/4" female NPT inlet, 1/4" female NPT outlet
- F6 3%" female NPT inlet, 3%" Gyrolok® outlet
- 1/2" female NPT inlet, 1/2" Gyrolok® outlet
- L4 1/4" male NPT inlet, 1/4" female NPT outlet
- Z6 6mm Gyrolok® inlet, 6mm Gyrolok® outlet
- 8mm Gyrolok® inlet, 8mm Gyrolok® outlet
- Z10 10mm Gyrolok® inlet, 10mm Gyrolok® outlet
- * Consult factory for other materials
- ** To order "A4" actuators, please contact the factory

Optional Handles



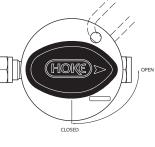
Metal Handles

316 stainless steel handles are available for 70 & 71 Series. To order, specify kit 7100K13.

Color-coded Oval Nylon Handles

Color-coded handles are available for 70 Series Valves. Order by the part number listed below.

Red 95683-030 Blue 95683-031 Black 95683-032 Green 95683-033 Orange 95683-034



Handle Locking Kit

Safety lockout kits are available for applications which must conform to Code of Federal Regulations 29CFR Part 1910, OSHA Safety and Health Act and other international regulations. Valves can be locked in either an opened or closed position with the stainless steel upper and lower locking plates. Lock with readily available padlocks or commercially available multiple lockout devices. Locking kits include the locking plates and assembly instructions. To order a safety lockout kit, specify kit 7100K18.

For Your Safety

It is solely the responsibility of the system designer and user to select products suitable for their specific application requirements and to ensure proper installation, operation, and maintenance of these products. Material compatibility, product ratings and application details should be considered in the selection. Improper selection or use of products described herein can cause personal injury or property damage.

VCR® is a registered trademark of Cajon Co.

Dow Corning® is a registered trademark of Dow Corning Corporation

Nylatron® is a registered trademark of DSM Engineering Plastic Products

Teflon® is a registered trademark of the DuPont Company

Kalrez® and Viton® are registered trademarks of DuPont DOW Elastomers

Dyneon™ is a trademark of Dyneon

Elgiloy® is a registered trademark of Elgiloy Specialty Metals

Gyrolok®, Dyna-Pak®, Rotoball®, Flomite®, Selectomite®, and Multimite® are registered trademarks of HOKE, Inc.

Space Saver™, Ultramite™, and Vaculok™ are trademarks of HOKE, Inc.

Rulon® is a registered trademark of Saint-Gobain Corporation

Monel® and Iconel® are registered trademarks of Special Metals Corporation

Swagelok® is a registered trademark of Swagelok Company

Grafoil® is a registered trademark of GrafTech International, Inc.

PEEK™ is a trademark of Victrex PLC

www.dowcorning.com www.dsm.com www.dupont-dow.com

www.3m.com www.elgiloy.com www.hoke.com www.saint-gobain.com www.specialmetals.com www.swagelok.com www.graftech.com www.victrex.com